

1550 nm Single-mode Transceiver (Extended L1.2)(38dB margin) Small Form Pluggable (SFP), 3.3V, with Diagnostic Monitoring 155 Mbps SONET OC-3/SDH STM-1/125 Mbps Fast Ethernet



Features

- RoHS compliant
- Compliant with SONET/SDH standard
- Compliant with Fast Ethernet standard
- Compliant with SFF8472 diagnostic monitoring interface
- Industry standard small form pluggable (SFP) package
- Duplex LC connector
- Differential LVPECL inputs and outputs
- Single power supply 3.3V
- TTL signal detect indicator
- Hot Pluggable
- Class 1 laser product complies with EN 60825-1

Ordering Information

PART NUMBER	INPUT/OUTPUT	SIGNAL DETECT	VOLTAGE	TEMPERATURE
LS48-A3U-TC-N-DX	AC/AC	TTL	3.3V	0°C to 70°C
LS48-A3U-TI-N-DX	AC/AC	TTL	3.3V	-40°C to 85 °C

Diagnostics

Parameter	Range	Accuracy	Unit	Calibration	
Temperature	-40 to 95	± 3	°C		
Voltage	0 to VCC	± 0.1	V		
Bias Current	0 to 120	± 5	mA	External	
TX Power	-8 to +3	± 3 dB	dBm		
RX Power	-32 to -8	± 3 dB	dBm		

Page 1 of 9 Version 1.0 Date: 10/2/2009 Headquarters:

12 Shyr Jiann Road, Hsinchu Industrial Park, Hukow,

Hsinchu Hsien,, Taiwan 303 TEL: +886-3-5986799 FAX: +886-3-5986655



1550 nm Single-mode Transceiver (Extended L1.2)(38dB margin) Small Form Pluggable (SFP), 3.3V, with Diagnostic Monitoring 155 Mbps SONET OC-3/SDH STM-1/125 Mbps Fast Ethernet

Absolute Maximum Ratings

PARAMETER	SYMBOL	MIN	MAX	UNITS	NOTE
Storage Temperature	T_S	-40	85	°C	
Supply Voltage	Vcc	-0.5	4.0	V	
Input Voltage	V_{IN}	-0.5	Vcc	V	

Recommended Operating Conditions

PARAMETER	SYMBOL	MIN	MAX	UNITS	NOTE
Casa Operating Temperature	<i>T</i> _	0	70	°C	
Case Operating Temperature	I_C –	-40	85	C	
Supply Voltage	Vcc	3.1	3.5	V	
Supply Current	$I_{TX} + I_{RX}$		300	mA	

Transmitter Electro-optical Characteristics

 $Vcc = 3.1 \text{ V to } 3.5 \text{ V}, T_C = 0 ^{\circ}\text{C to } 70 ^{\circ}\text{C } (-40 ^{\circ}\text{C to } 85 ^{\circ}\text{C})$

PARAMETER	SYMBOL	MIN	TYP.	MAX	UNITS	NOTE
Data Rate	В	50	155	200	Mb/s	
Output Optical Power	Pout	+0.5		+5	dBm	Avorago
9/125 μm fiber	Гош	+0.3		+3	QDIII	Average
Extinction Ratio	ER	10			dB	
Center Wavelength	λ_C	1530	1550	1570	nm	
Spectral Width (-20dB)	$\Delta\lambda$			1	nm	
Side Mode Suppression Ratio	SMSR	30			dB	
Rise/Fall Time (10–90%)	$T_{r, f}$		1	2	ns	
Max. Pout TX-DISABLE Asserted	P_{OFF}			-45	dBm	
Output Eye	Compliant wi	th Telcordia	GR-253-CC	ORE Issue 3	and ITU-T reco	ommendation G-957
Differential Input Voltage	V_{DIFF}	0.4		2.0	V	

Page 2 of 9 Version 1.0

Date: 10/2/2009

Headquarters:

12 Shyr Jiann Road, Hsinchu Industrial Park, Hukow,

Hsinchu Hsien,, Taiwan 303 TEL: +886-3-5986799 FAX: +886-3-5986655 Website: www.apacoe.com.tw



1550 nm Single-mode Transceiver (Extended L1.2)(38dB margin) Small Form Pluggable (SFP), 3.3V, with Diagnostic Monitoring 155 Mbps SONET OC-3/SDH STM-1/125 Mbps Fast Ethernet

Receiver Electro-optical Characteristics

 $Vcc = 3.1 \text{ V to } 3.5 \text{ V}, T_{\text{C}} = 0 \,^{\circ}\text{C to } 70 \,^{\circ}\text{C } (-40 \,^{\circ}\text{C to } 85 \,^{\circ}\text{C})$

PARAMETER	SYMBOL	MIN	TYP.	MAX	UNITS	NOTE
Data Rate	В	50	155	200	Mb/s	
Optical Input Power -maximum	P_{IN}	0			dBm	Note 1
Optical Input Power –minimum (Sensitivity)	P_{IN}			-37.5	dBm	Note 1
Operating Center Wavelength	λ_C	1260		1600	nm	
Data Output Rise, Fall Time (10%~90%)	$T_{r,f}$		1	2	ns	
Loss of Signal-Asserted	P_A			-37.5	dBm	
Loss of Signal-Deasserted	P_D	-45			dBm	
Loss of Signal-Hysteresis	$P_A - P_D$	1.0			dB	
Differential Output Voltage	V_{DIFF}	0.5		1.2	V	
Receiver Loss of Signal Output Voltage-Low	RX_LOS_L	0		0.5	V	
Receiver Loss of Signal Output Voltage-High	RX_LOS_H	2.4		V_{CC}	V	

Note 1: The input data is at 155.52 Mbps, 2^{23} –1 PRBS data pattern. The receiver is guaranteed to provide output data with Bit Error Rate (BER) better than or equal to 1×10^{-10} .

Page 3 of 9 Version 1.0

Date: 10/2/2009

Headquarters:

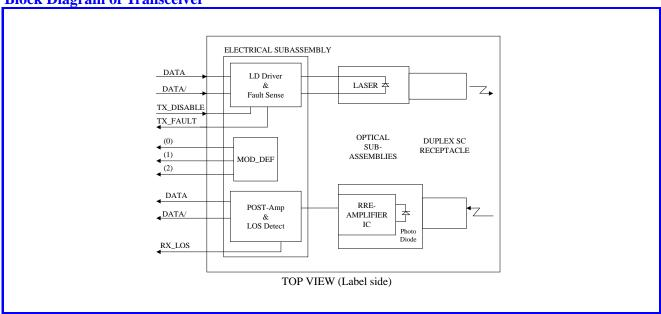
12 Shyr Jiann Road, Hsinchu Industrial Park, Hukow,

Hsinchu Hsien,, Taiwan 303 TEL: +886-3-5986799 FAX: +886-3-5986655



1550 nm Single-mode Transceiver (Extended L1.2)(38dB margin) Small Form Pluggable (SFP), 3.3V, with Diagnostic Monitoring 155 Mbps SONET OC-3/SDH STM-1/125 Mbps Fast Ethernet

Block Diagram of Transceiver



Transmitter Section

The transmitter section consists of a 1550 nm InGaAsP laser in an eye safe optical subassembly (OSA) which mates to the fiber cable. The laser OSA is driven by a LD driver IC which converts differential input LVPECL logic signals into an analog laser driving current.

TX_DISABLE

The TX_DISABLE signal is high (TTL logic "1") to turn off the laser output. The laser will turn on when TX_DISABLE is low (TTL logic "0").

Receiver Section

The receiver utilizes an InGaAs PIN photodiode mounted together with a trans-impedance preamplifier IC in an OSA. This OSA is connected to a circuit providing post-amplification quantization, and optical signal detection.

Receive Loss (RX_LOS)

The RX_LOS is high (logic "1") when there is no incoming light from the companion transceiver. This signal is normally used by the system for the diagnostic purpose. The signal is operated in TTL level.

Page 4 of 9 Version 1.0

Date: 10/2/2009

Headquarters:

12 Shyr Jiann Road, Hsinchu Industrial Park, Hukow,

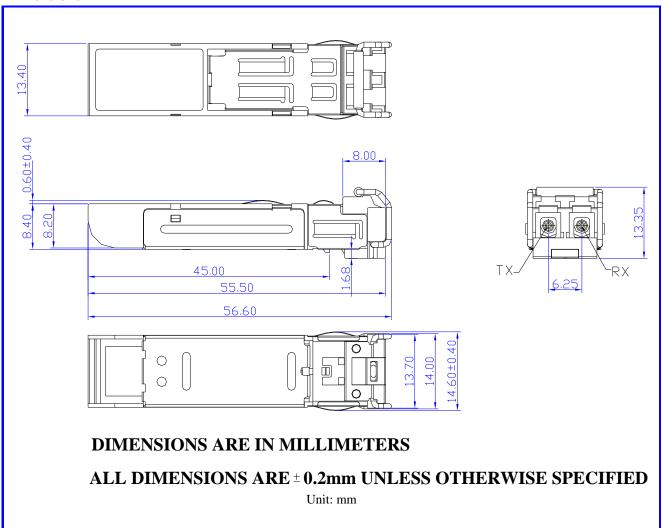
Hsinchu Hsien,, Taiwan 303 TEL: +886-3-5986799

FAX: +886-3-5986655 Website: www.apacoe.com.tw



1550 nm Single-mode Transceiver (Extended L1.2)(38dB margin) Small Form Pluggable (SFP), 3.3V, with Diagnostic Monitoring 155 Mbps SONET OC-3/SDH STM-1/125 Mbps Fast Ethernet

Dimensions



Page 5 of 9 Version 1.0 Date: 10/2/2009 Headquarters:

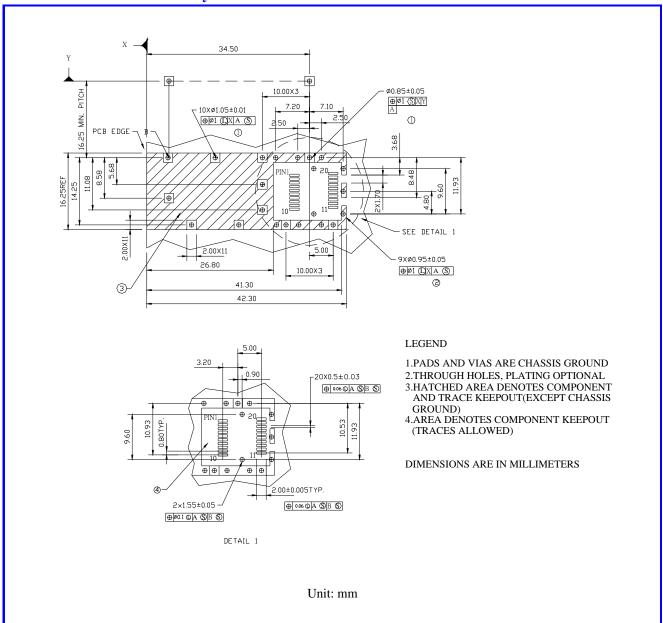
12 Shyr Jiann Road, Hsinchu Industrial Park, Hukow,

Hsinchu Hsien,, Taiwan 303 TEL: +886-3-5986799 FAX: +886-3-5986655



1550 nm Single-mode Transceiver (Extended L1.2)(38dB margin) Small Form Pluggable (SFP), 3.3V, with Diagnostic Monitoring 155 Mbps SONET OC-3/SDH STM-1/125 Mbps Fast Ethernet

SFP host board mechanical layout



Page 6 of 9 Version 1.0 Date: 10/2/2009 Headquarters:

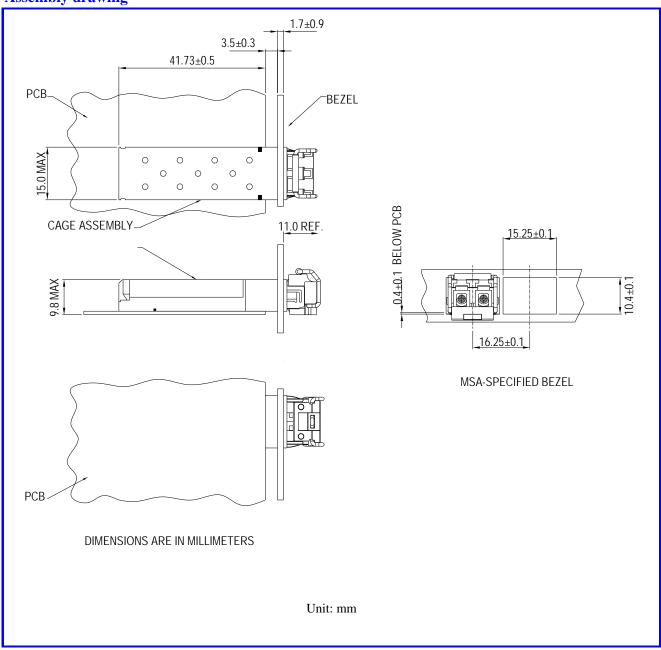
12 Shyr Jiann Road, Hsinchu Industrial Park, Hukow,

Hsinchu Hsien,, Taiwan 303 TEL: +886-3-5986799 FAX: +886-3-5986655



1550 nm Single-mode Transceiver (Extended L1.2)(38dB margin) Small Form Pluggable (SFP), 3.3V, with Diagnostic Monitoring 155 Mbps SONET OC-3/SDH STM-1/125 Mbps Fast Ethernet

Assembly drawing



Page 7 of 9 Version 1.0 Date: 10/2/2009 Headquarters:

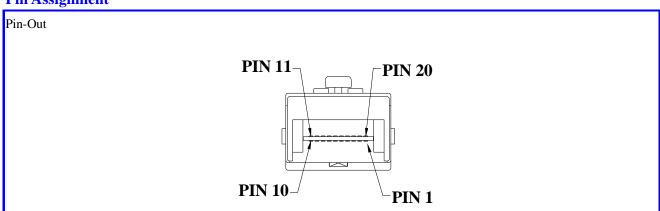
12 Shyr Jiann Road, Hsinchu Industrial Park, Hukow,

Hsinchu Hsien,, Taiwan 303 TEL: +886-3-5986799 FAX: +886-3-5986655



1550 nm Single-mode Transceiver (Extended L1.2)(38dB margin) Small Form Pluggable (SFP), 3.3V, with Diagnostic Monitoring 155 Mbps SONET OC-3/SDH STM-1/125 Mbps Fast Ethernet

Pin Assignment



Pin	Signal Name	Description
1	T_{GND}	Transmit Ground
2	TX_FAULT	Transmit Fault
3	TX_DISABLE	Transmit Disable
4	$MOD_DEF(2)$	SDA Serial Data Signal
5	$MOD_DEF(1)$	SCL Serial Clock Signal
6	$MOD_DEF\left(0\right)$	TTL Low
7	RATE SELECT	Open Circuit
8	RX_LOS	Receiver Loss of Signal, TTL High, open collector
9	R_{GND}	Receiver Ground
10	R_{GND}	Receiver Ground
11	R_{GND}	Receiver Ground
12	RX-	Receive Data Bar, Differential PECL, ac coupled
13	RX+	Receive Data, Differential PECL, ac coupled
14	R_{GND}	Receiver Ground
15	V_{CCR}	Receiver Power Supply
16	V_{CCT}	Transmitter Power Supply
17	T_{GND}	Transmitter Ground
18	TX+	Transmit Data, Differential PCEL, ac coupled
19	TX-	Transmit Data Bar, Differential PCEL, ac coupled
20	T_{GND}	Transmitter Ground

Page 8 of 9 Version 1.0

Version 1.0 Date: 10/2/2009 Headquarters:

12 Shyr Jiann Road, Hsinchu Industrial Park, Hukow,

Hsinchu Hsien,, Taiwan 303 TEL: +886-3-5986799 FAX: +886-3-5986655



1550 nm Single-mode Transceiver (Extended L1.2)(38dB margin) Small Form Pluggable (SFP), 3.3V, with Diagnostic Monitoring 155 Mbps SONET OC-3/SDH STM-1/125 Mbps Fast Ethernet

Eye Safety Mark

The LS4 series Single-mode transceiver is a class 1 laser product. It complies with EN 60825-1 and FDA 21 CFR 1040.10 and 1040.11. In order to meet laser safety requirements the transceiver shall be operated within the Absolute Maximum Ratings.

Caution

All adjustments have been done at the factory before the shipment of the devices. No maintenance and user serviceable part is required. Tampering with and modifying the performance of the device will result in voided product warranty.

Required Mark

Class 1 Laser Product Complies with 21 CFR 1040.10 and 1040.11

Note: All information contained in this document is subject to change without notice.

Page 9 of 9 Version 1.0 Date: 10/2/2009 Headquarters:

12 Shyr Jiann Road, Hsinchu Industrial Park, Hukow,

Hsinchu Hsien,, Taiwan 303 TEL: +886-3-5986799 FAX: +886-3-5986655