



#### **Features**

- RoHS compliant
- Compliant with SONET/SDH standard
- Compliant with Fast Ethernet standard
- Compliant with SFF8472 diagnostic monitoring interface
- Industry standard small form pluggable (SFP) package
- Duplex LC connector
- Differential LVPECL inputs and outputs
- Single power supply 3.3V
- TTL signal detect indicator
- Hot Pluggable
- Class 1 laser product complies with EN 60825-1

# **Ordering Information**

PART NUMBER	INPUT/OUTPUT	SIGNAL DETECT	VOLTAGE	TEMPERATURE
LS38-A3L-TC-N-DD	AC/AC	TTL	3.3V	$0^{\circ}$ C to $70^{\circ}$ C
LS38-A3L-TI-N-DD	AC/AC	TTL	3.3V	-40°C to 85 °C

# **Diagnostics**

Parameter	Range	<b>Accuracy</b> Unit		Calibration	
Temperature	-40 to 95	± 3	°C		
Voltage	0 to VCC	± 0.1	V		
Bias Current	0 to 120	± 5	mA	External	
TX Power	-8 to +3	± 3 dB	dBm		
RX Power	-32 to -8	$\pm 3 dB$	dBm		

Page 1 of 9 Version 1.0

Date: 11/30/2005

Headquarters:

12 Shyr Jiann Road, Hsinchu Industrial Park, Hukow,

Hsinchu Hsien,, Taiwan 303 TEL: +886-3-5986799

FAX: +886-3-5986655 Website: www.apacoe.com.tw



1310 nm Single-mode Transceiver (L1.1)

Small Form Pluggable (SFP), 3.3V, with Diagnostic Monitoring 155 Mbps SONET OC-3/SDH STM-1/125 Mbps Fast Ethernet

## **Absolute Maximum Ratings**

PARAMETER	SYMBOL	MIN	MAX	UNITS	NOTE
Storage Temperature	$T_S$	-40	85	°C	
Supply Voltage	Vcc	-0.5	4.0	V	
Input Voltage	$V_{IN}$	-0.5	Vcc	V	
Output Current	$I_o$		50	mA	
Operating Current	$I_{OP}$		400	mA	

# **Recommended Operating Conditions**

PARAMETER	SYMBOL	MIN	MAX	UNITS	NOTE
Case Operating Temperature	т _	0	70	°C	LS38-A3L-TC-N-DD
Case Operating Temperature	$I_C$	-40	85	C	LS38-A3L-TI-N-DD
Supply Voltage	Vcc	3.1	3.5	V	
Supply Current	$I_{TX} + I_{RX}$		300	mA	

## **Transmitter Electro-optical Characteristics**

# $Vcc = 3.1 \text{ V to } 3.5 \text{ V}, T_C = 0 ^{\circ}\text{C to } 70 ^{\circ}\text{C } (-40 ^{\circ}\text{C to } 85 ^{\circ}\text{C})$

PARAMETER	SYMBOL	MIN	TYP.	MAX	UNITS	NOTE
Data Rate	В	50	155	200	Mb/s	
Output Optical Power	D	-		0	JD	A
$9/125 \mu m$ fiber	Pout	<b>-</b> 5		0	dBm	Average
Extinction Ratio	ER	10			dB	
Center Wavelength	$\lambda_C$	1270	1310	1355	nm	
Spectral Width (RMS)	$\Delta \lambda$			2.5	nm	
Rise/Fall Time (10–90%)	$T_{r,f}$		1	2	ns	
Max. Pout TX-DISABLE Asserted	$P_{OFF}$			-45	dBm	
Output Eye	Compliant with Telcordia GR-253-CORE Issue 3 and ITU-T recommendation G-957					
Differential Input Voltage	$V_{\it DIFF}$	0.4		2.0	V	

Page 2 of 9 Version 1.0 Date: 11/30/2005 Headquarters:

12 Shyr Jiann Road, Hsinchu Industrial Park, Hukow,

Hsinchu Hsien,, Taiwan 303 TEL: +886-3-5986799 FAX: +886-3-5986655



1310 nm Single-mode Transceiver (L1.1)

Small Form Pluggable (SFP), 3.3V, with Diagnostic Monitoring 155 Mbps SONET OC-3/SDH STM-1/125 Mbps Fast Ethernet

## **Receiver Electro-optical Characteristics**

 $Vcc = 3.1 \text{ V to } 3.5 \text{ V}, T_C = 0 ^{\circ}\text{C to } 70 ^{\circ}\text{C } (-40 ^{\circ}\text{C to } 85 ^{\circ}\text{C})$ 

PARAMETER	SYMBOL	MIN	TYP.	MAX	UNITS	NOTE
Data Rate	В	50	155	200	Mb/s	
Optical Input Power -maximum	$P_{\mathit{IN}}$	0			dBm	Note 1
Optical Input Power –minimum (Sensitivity)	$P_{\mathit{IN}}$			-35	dBm	Note 1
Operating Center Wavelength	$\lambda_C$	1260		1600	nm	
Data Output Rise, Fall Time (10%~90%)	$T_{r,f}$		1	2	ns	
Loss of Signal-Asserted	$P_A$			-35	dBm	
Loss of Signal-Deasserted	$P_D$	-45			dBm	
Loss of Signal-Hysteresis	$P_A - P_D$	1.0			dB	
Differential Output Voltage	$V_{DIFF}$	0.5		1.2	V	
Receiver Loss of Signal Output Voltage-Low	$RX\_LOS_L$	0		0.5	V	
Receiver Loss of Signal Output Voltage-High	$RX\_LOS_H$	2.4		$V_{CC}$	V	

Note 1: The input data is at 155.52 Mbps,  $2^{23}$ –1 PRBS data pattern. The receiver is guaranteed to provide output data with Bit Error Rate (BER) better than or equal to  $1 \times 10^{-10}$ .

Page 3 of 9 Version 1.0 Date: 11/30/2005 Headquarters:

12 Shyr Jiann Road, Hsinchu Industrial Park, Hukow,

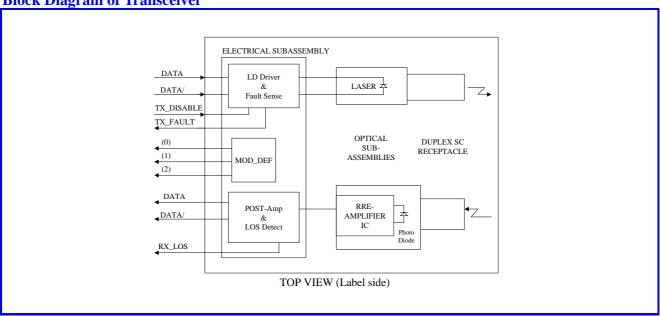
Hsinchu Hsien,, Taiwan 303 TEL: +886-3-5986799 FAX: +886-3-5986655



1310 nm Single-mode Transceiver (L1.1)

Small Form Pluggable (SFP), 3.3V, with Diagnostic Monitoring 155 Mbps SONET OC-3/SDH STM-1/125 Mbps Fast Ethernet

**Block Diagram of Transceiver** 



#### **Transmitter Section**

The transmitter section consists of a 1310 nm InGaAsP laser in an eye safe optical subassembly (OSA) which mates to the fiber cable. The laser OSA is driven by a LD driver IC which converts differential input LVPECL logic signals into an analog laser driving current.

#### TX\_DISABLE

The TX\_DISABLE signal is high (TTL logic "1") to turn off the laser output. The laser will turn on when TX\_DISABLE is low (TTL logic "0").

#### **Receiver Section**

The receiver utilizes an InGaAs PIN photodiode mounted together with a trans-impedance preamplifier IC in an OSA. This OSA is connected to a circuit providing post-amplification quantization, and optical signal detection.

#### Receive Loss (RX\_LOS)

The RX\_LOS is high (logic "1") when there is no incoming light from the companion transceiver. This signal is normally used by the system for the diagnostic purpose. The signal is operated in TTL level.

Page 4 of 9 Version 1.0 Date: 11/30/2005 Headquarters:

12 Shyr Jiann Road, Hsinchu Industrial Park, Hukow,

Hsinchu Hsien,, Taiwan 303 TEL: +886-3-5986799

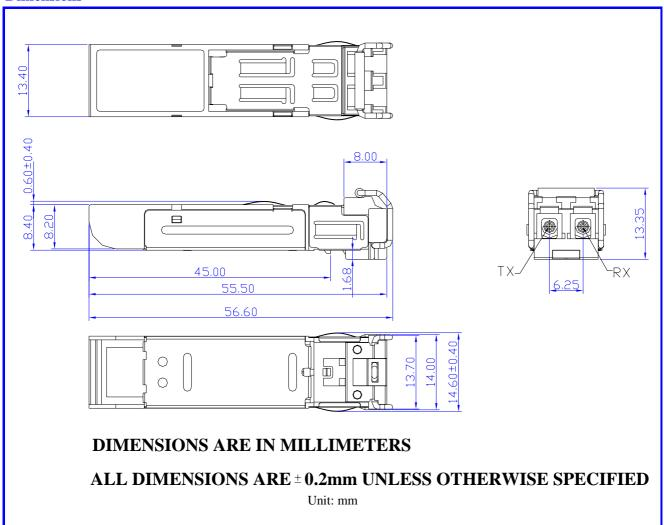
FAX: +886-3-5986655 Website: www.apacoe.com.tw



1310 nm Single-mode Transceiver (L1.1)

Small Form Pluggable (SFP), 3.3V, with Diagnostic Monitoring 155 Mbps SONET OC-3/SDH STM-1/125 Mbps Fast Ethernet

#### **Dimensions**



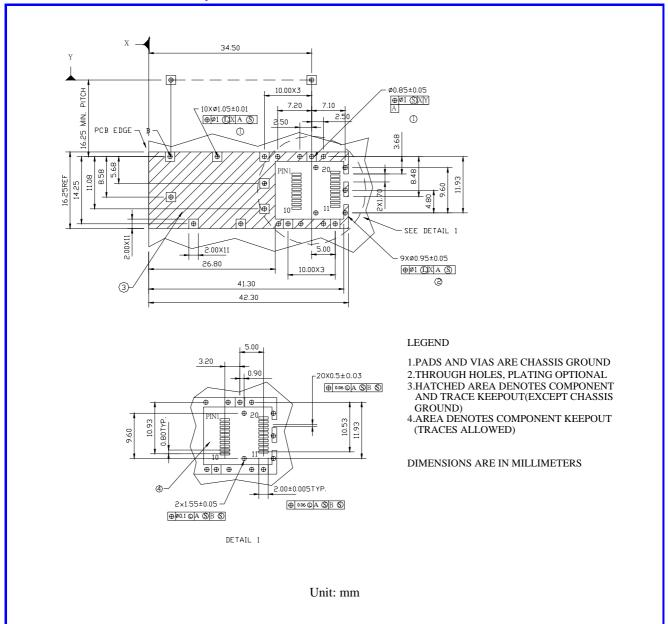
Page 5 of 9 Version 1.0 Date: 11/30/2005 Headquarters:

12 Shyr Jiann Road, Hsinchu Industrial Park, Hukow,

Hsinchu Hsien,, Taiwan 303 TEL: +886-3-5986799 FAX: +886-3-5986655



# SFP host board mechanical layout



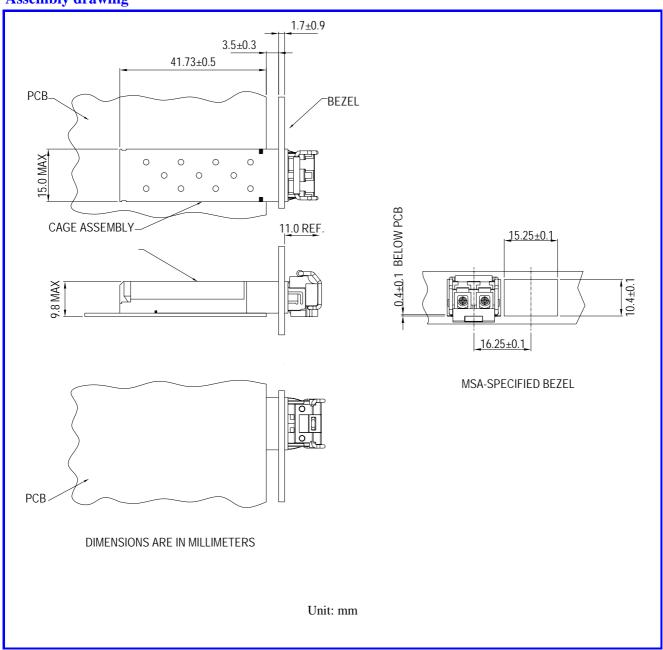
Page 6 of 9 Version 1.0 Date: 11/30/2005 Headquarters:

12 Shyr Jiann Road, Hsinchu Industrial Park, Hukow,

Hsinchu Hsien,, Taiwan 303 TEL: +886-3-5986799 FAX: +886-3-5986655



# **Assembly drawing**



Page 7 of 9 Version 1.0 Date: 11/30/2005 Headquarters:

12 Shyr Jiann Road, Hsinchu Industrial Park, Hukow,

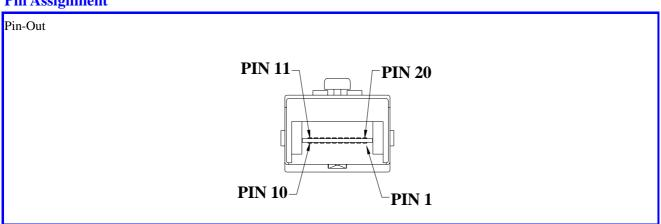
Hsinchu Hsien,, Taiwan 303 TEL: +886-3-5986799 FAX: +886-3-5986655



# RoHS compliant 1310 nm Single-mode Transceiver (L1.1) Swell Form Physical Letter (CFP) 2.23V with Picture 1 and 1

Small Form Pluggable (SFP), 3.3V, with Diagnostic Monitoring 155 Mbps SONET OC-3/SDH STM-1/125 Mbps Fast Ethernet

# **Pin Assignment**



Pin	Signal Name	Description
1	$T_{GND}$	Transmit Ground
2	TX_FAULT	Transmit Fault
3	TX_DISABLE	Transmit Disable
4	$MOD\_DEF(2)$	SDA Serial Data Signal
5	$MOD\_DEF(1)$	SCL Serial Clock Signal
6	$MOD\_DEF(0)$	TTL Low
7	RATE SELECT	Open Circuit
8	RX_LOS	Receiver Loss of Signal, TTL High, open collector
9	$R_{GND}$	Receiver Ground
10	$R_{GND}$	Receiver Ground
11	$R_{GND}$	Receiver Ground
12	RX-	Receive Data Bar, Differential PECL, ac coupled
13	RX+	Receive Data, Differential PECL, ac coupled
14	$R_{GND}$	Receiver Ground
15	$V_{CCR}$	Receiver Power Supply
16	$V_{CCT}$	Transmitter Power Supply
17	$T_{GND}$	Transmitter Ground
18	TX+	Transmit Data, Differential PCEL, ac coupled
19	TX-	Transmit Data Bar, Differential PCEL, ac coupled
20	$T_{GND}$	Transmitter Ground

Page 8 of 9 Version 1.0 Date: 11/30/2005 Headquarters:

12 Shyr Jiann Road, Hsinchu Industrial Park, Hukow,

Hsinchu Hsien,, Taiwan 303 TEL: +886-3-5986799 FAX: +886-3-5986655



# **Eye Safety Mark**

The LS3 series Single-mode transceiver is a class 1 laser product. It complies with EN 60825-1 and FDA 21 CFR 1040.10 and 1040.11. In order to meet laser safety requirements the transceiver shall be operated within the Absolute Maximum Ratings.

#### Caution

All adjustments have been done at the factory before the shipment of the devices. No maintenance and user serviceable part is required. Tampering with and modifying the performance of the device will result in voided product warranty.

#### **Required Mark**

Class 1 Laser Product Complies with 21 CFR 1040.10 and 1040.11

Note: All information contained in this document is subject to change without notice.

Page 9 of 9 Version 1.0

Date: 11/30/2005

Headquarters:

12 Shyr Jiann Road, Hsinchu Industrial Park, Hukow,

Hsinchu Hsien,, Taiwan 303 TEL: +886-3-5986799 FAX: +886-3-5986655